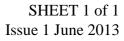
Part No's. ZPR41309



<u>Porsche 987.2 Boxster</u> <u>Stainless Steel Sports Outer Grille Set</u>

Kit Contents: -


zun/sport


- 1. off Outer RH Side Grille
- 1. off Outer LH Side Grille



Outer Side Mesh Grille Fitting Instructions

- 1. Fit masking tape around the apertures to protect the paintwork while fitting.
- 2. 1st feed the outer edge Hook of the grille into position as shown in fig 1.
- 3. Locate the right upper bracket behind the aperture as shown in fig 2.
- 4. Carefully push the grille into the aperture ensuring the lower clips are locating into correct position.
- 5. Using a long screw driver push the clips down ensuring they locate behind the aperture. (fig 3 & 4)
- 6. Remove the tape and the grilles are now complete.







THANK YOU FOR CHOOSING A ZUNSPORT PRODUCT.



Part No's. ZPR41709

Porsche 987.2 Boxster - Manual Stainless Steel Sports Grille Kit

Kit Contents: -

1. OII Centre Grille	1. 0	off	Centre	Grille
----------------------	------	-----	--------	--------

2. off No 6 x 2 " Screws



Centre Mesh Grille Fitting Instructions

- 1. Fit masking tape around the apertures to protect the paintwork while fitting.
- 2. Locate Grille Level with aperture as shown in Fig 1.
- 3. Insert screw into RH side diamond through mesh and tighten down as shown in fig 2 then repeat for opposite end diamond (do not over tighten).
- 4. Remove the tape and the grilles are now complete.



Fig 1





THANK YOU FOR CHOOSING A ZUNSPORT PRODUCT.

